dodavatel: Dawex Chemical s.r.o., e-shop: www.levnetmely.cz technický servis, poradenství: 777 644 770, 226 259 448

(nakupujte vše na e-shopu se slevou 5% po zadání slevového kódu v košíku 1122)

Advanced Materials Araldite[®] 2012

Structural Adhesives



Enriching lives through innovation

TECHNICAL DATA SHEET

Araldite[®] 2012 Two component epoxy paste adhesive

Key properties	Fast curing						
	General purpose						
	Low shrinkage	Low shrinkage					
	Bonds a wide variety of materia	als					
	Tough and resilient						
Description	Araldite [®] 2012 is a rapid cure, multipurpose, two component, room temperature curing, high viscosity liquid adhesive of high strength and toughness. It is suitable for bonding a wide variety of metals, ceramics, glass, rubbers, rigic plastics, and most other materials in common use. It is a versatile adhesive for the craftsman as well as most industrial applications.						
Product data		T	1				
	Property	2012/A	2012/B	2012 (mixed)			
	Colour (visual) (A112)*	opaque	pale yellow	pale yellow			
	Specific gravity	1.16-1.18	1.15-1.18	ca 1.18			
	Viscosity at 25 $^{\circ}$ C (Pas)*	20-60 (A191)	25-65 (A191)	typically 25-65			
	Pot Life (100 gm at 25°C)	-	-	5 - 8 minutes			
	Lap shear strength at 25 $^{\circ}\!$	-	-	<i>> 20 MPa</i>			
	* Specified data are on a regular basis analysed. Data which is described in this document as 'typical' is not analysed on a regular basis and is given for information purposes only. Data values are not guaranteed or warranted unless if specifically mentioned.						
Processing	Pretreatment						
-	The strength and durability of a bonded joint are dependant on proper pretreatment of the surfaces to be bonded. At						
	the very least, joint surfaces should be cleaned with a good degreasing agent such as acetone or other proprietary						
	degreasing agents in order to remove all traces of oil, grease and dirt. Low grade alcohol, gasoline (petrol) or paint						
	thinners should never be used. The strongest and most durable joints are obtained by either mechanically abrading or						
	chemically etching ("pickling") the degreased surfaces. Abrading should be followed by a second degreasing treatment.						
	Mix ratio	Parts by weight	Parts by volu	ume			
	Araldite [®] 2012/A	100	100				
	Araldite [®] 2012/B	100	100				

Araldite[®] 2012 is available in cartridges incorporating mixers and can be applied as ready to use adhesive with the aid of the tool recommended by Huntsman Advanced Materials.

Application of adhesive

The resin/hardener mix may be applied manually or robotically to the pretreated and dry joint surfaces. Huntsman's technical support group can assist the user in the selection of an suitable application method as well as suggest a variety of reputable companies that manufacture and service adhesive dispensing equipment.

A layer of adhesive 0.05 to 0.10 mm thick will normally impart the greatest lap shear strength to the joint. Huntsman stresses that proper adhesive joint design is also critical for a durable bond. The joint components should be assembled and secured in a fixed position as soon as the adhesive has been applied.

For more detailed explanations regarding surface preparation and pretreatment, adhesive joint design, and the dual syringe dispensing system, visit www.araldite2000plus.com.

Equipment maintenance

All tools should be cleaned with hot water and soap before adhesives residues have had time to cure. The removal of cured residues is a difficult and time-consuming operation.

If solvents such as acetone are used for cleaning, operatives should take the appropriate precautions and, in addition, avoid skin and eye contact.

Typical times to minimum shear strength

Temperature	°C	10	15	23	40	60	100
Cure time to reach	hours	-	-	-	-	-	-
LSS > 1MPa	minutes	35	20	20	5	2	<1
Cure time to reach	hours	2	-	-	-	-	-
LSS > 10MPa	minutes	-	70	60	25	10	2

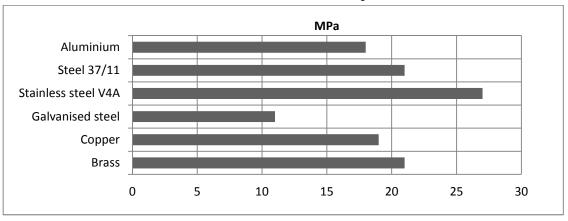
LSS = Lap shear strength.

Typical cured properties

Unless otherwise stated, the figures given below were all determined by testing standard specimens made by lapjointing 114 x 25 x 1.6 mm strips of aluminium alloy. The joint area was 12.5 x 25 mm in each case.

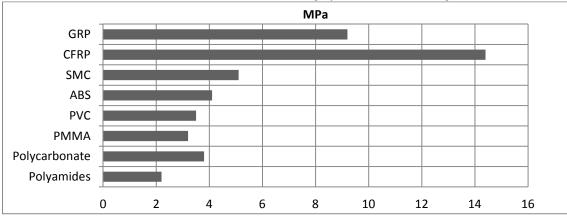
The figures were determined with typical production batches using standard testing methods. They are provided solely as technical information and do not constitute a product specification.

Average lap shear strengths of typical metal-to-metal joints (ISO 4587) (typical average values)



Cured for 16 hours at 40°C and tested at 23°C. Pretreatment - Sand blasting



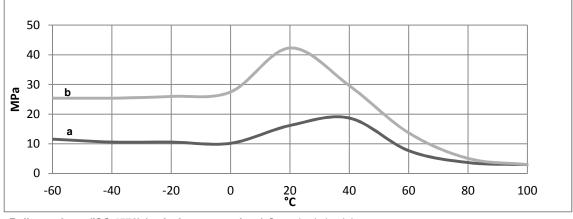


Average lap shear strengths of typical plastic-to-plastic joints (ISO 4587) (typical average values)

Cured for 16 hours at 40°C and tested at 23°C. Pretreatment – Lightly abrade and alcohol degrease.

Lap shear strength versus temperature (ISO 4587) (typical average values)

On aluminium. Pretreatment - Sand blasting. Cure: (a) = 7 days /23°C; (b) = 24 hours/23°C + 30 minutes/80°C



Roller peel test (ISO 4578) (typical average values) On etched aluminium

Cure: 48 hours / 20°C	3.5 N/mm
Cure: 16 hours / 40°C	5.5 N/mm
Cure: 2 hours / 80°C	5.5 N/mm

Shore Hardness (typical average value)

Flexural Properties (ISO 178) (typical average values).

	Testuslas	To at mostly a da
Flexural Modulus		1650 MPa
Flexural Strength		46 MPa
Cure 16 hours at 40ºC , tested at 23ºC		

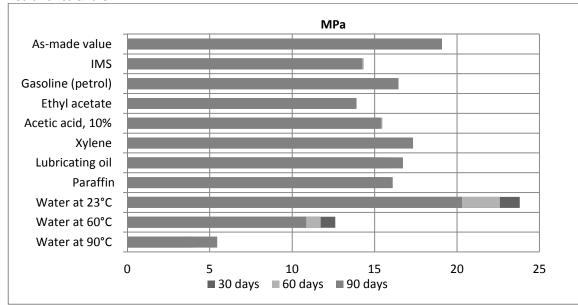
Additional electrical properties (typical average values)	Test values	Test methods
Dielectric strength (Volt/mil)	425	ASTM D-149
Surface resistivity (Ohm)	1.5 E+15	IEC 60093
Volume resistivity (Ohm-cm)	5.7 E+14	IEC 60093
Dielectric constant at 50Hz/1kHz/10kHz	4.4/ 4.4/ 4.3	IEC 60250
Loss tangent, % at 50Hz/1kHz/10kHz	0.8/ 0.7/ 1.0	IEC 60250

D 64




Lap shear strength versus immersion in various media (ISO 4587) (typical average values)

On aluminium, cured for 16 hours at 40°C and tested at 23°C. Pretreatment - Sand blasting Unless otherwise stated, L.S.S. was determined after immersion for 30, 60 and 90 days at 23°C Cure 16 hours/40°C



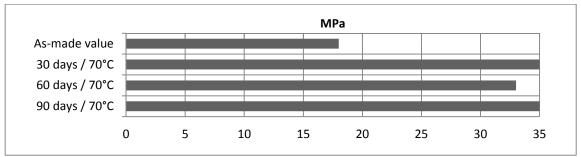
Lap shear strength versus tropical weathering (ISO 4587) (typical average values)

(40 °C/ 92% RH), on aluminium, cured for 16 hours at 40 °C and tested at 23 °C. Pretreatment - Sand blasting



Lap shear strength versus heat ageing (ISO 4587) (typical average values)

On aluminium, cured for 16 hours at 40°C and tested at 23°C. Pretreatment - Sand blasting





Storage	Araldite [®] 2012 must be stored at room temperature provided the components are stored in sealed containers. The expiry date is indicated on the label.	
Handling	Caution	
precautions	Our products are generally quite harmless to handle provided that certain precautions normally taken when handling chemicals are observed. The uncured materials must not, for instance, be allowed to come into contact with foodstuffs or food utensils, and measures should be taken to prevent the uncured materials from coming in contact with the skin, since people with particularly sensitive skin may be affected. The wearing of impervious rubber or plastic gloves will normally be necessary; likewise the use of eye protection. The skin should be thoroughly cleansed at the end of each working period by washing with soap and warm water. The use of solvents is to be avoided. Disposable paper - not cloth towels - should be used to dry the skin. Adequate ventilation of the working area is recommended. These precautions are described in greater detail in the Material Safety Data sheets for the individual products and should be referred to for fuller information.	
	Huntsman Advanced Materials warrants only that its products meet the specifications agreed with the user. Specified data a analysed on a regular basis. Data which is described in this document as 'typical' or 'guideline' is not analysed on a regular basis a is given for information purposes only. Data values are not guaranteed or warranted unless if specifically mentioned. The manufacture of materials is the subject of granted patents and patent applications; freedom to operate patented processes is r implied by this publication.	
	While all the information and recommendations in this publication are, to the best of Huntsman Advanced Material's knowledge information and belief, accurate at the date of publication, nothing herein is to be construed as a warranty, whether express implied, including but without limitation, as to merchantability or fitness for a particular purpose. In all cases, it is to responsibility of the user to determine the applicability of such information and recommendations and the suitability of a	
Huntsman Advanced N		
(Switzerland) GmbH Klybeckstrasse 200 CH - 4057 Basel Switzerland	The behaviour of the products referred to in this publication in manufacturing processes and their suitability in any given end-u environment are dependent upon various conditions such as chemical compatibility, temperature, and other variables, which are r known to Huntsman Advanced Materials. It is the responsibility of the user to evaluate the manufacturing circumstances and the fir	
Tel: +41 (0)61 299 11 1 Fax: +41 (0)61 299 11 1		
www.huntsman.com/advanced_material	vanced_materials should comply with all applicable safety and environmental standards.	
	Hazards, toxicity and behaviour of the products may differ when used with other materials and are dependent on manufacturi circumstances or other processes. Such hazards, toxicity and behaviour should be determined by the user and made known handlers, processors and end users.	
	Advanced Materials (Europe) BVBA, Huntsman Advanced Materials Americas Inc., Huntsman Advanced Materials (UAE) FZ Huntsman Advanced Materials (Guangdong) Company Limited, and Huntsman Advanced Materials (Hong Kong) Ltd. Huntsman Advanced Materials is an international business unit of Huntsman Corporation. Huntsman Advanced Materials trad through Huntsman affiliated companies in different countries including but not limited to Huntsman Advanced Materials LLC in t USA and Huntsman Advanced Materials (Europe) BVBA in Europe.	
REGISTERE	D All trademarks mentioned are either property of or licensed to Huntsman Corporation or an affiliate thereof in one or more, but not a countries.	
	Copyright © 2015 Huntsman Corporation or an affiliate thereof. All rights reserved	